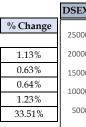
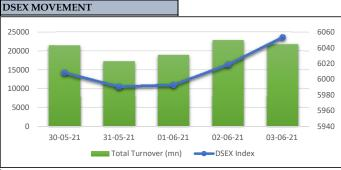


WEEKLY CAPITAL MARKET UPDATE

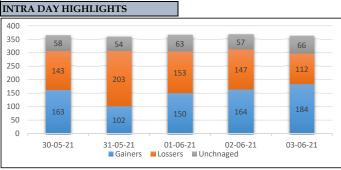
May 30, 2021 to June 03, 2021

MARKET SUMMARY				
PARTICULARS	This Week	Prev. Week	Change	% Change
DHAKA STOCK EXCHANGE (DSE)				
DSE BROAD INDEX (DSEX)	6,053	5,986	67.61	1.13%
DSE BLUECHIP SHARE INDEX (DS30)	2,204	2,190	13.85	0.63%
DSE SHARIAH INDEX (DSES)	1,293	1,285	8.16	0.64%
MARKET CAPITALIZATION (Tk. In ML)	5,089,475	5,027,435	62,039.55	1.23%
MARKET TURNOVER (Tk. In ML)	102,587	76,838	25,748.70	33.51%

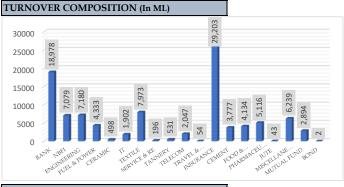








TOP 10 GAINERS					
Instrument	LW Close	Close	Change % Change		Value (ML)
GLOBALINS	52.3	73	20.7	39.58%	1020.36
DUTCHBANGL	63.0	86.6	23.6	37.46%	2015.02
KTL	17.5	22.7	5.2	29.71%	976.46
FEDERALINS	33.6	42.4	8.8	26.19%	827.98
FEKDIL	11.1	13.9	2.8	25.23%	194.65
PRAGATIINS	85.8	105.8	20.0	23.31%	1014.81
GREENDELT	89.5	110.2	20.7	23.13%	1751.28
PHENIXINS	60.6	74.6	14.0	23.10%	651.67
RUPALIINS	40.9	50.3	9.4	22.98%	878.82
PRAGATILIF	97.1	119	21.9	22.55%	791.49



TOP 10 LOSERS					
Instrument	LW Close	Close	Change	% Change	Value (ML)
FIRSTFIN	7.7	6.5	(1.2)	-15.58%	14.32
UNIONCAP	8.2	7	(1.2)	-14.63%	40.50
DHAKABANK	16.7	14.4	(2.3)	-13.77%	448.34
IMAMBUTTON	26.1	22.6	(3.5)	-13.41%	3.69
AIBL1STIMF	10.7	9.4	(1.3)	-12.15%	108.04
MBL1STMF	9.9	8.7	(1.2)	-12.12%	147.42
TAUFIKA	29.4	26.6	(2.8)	-9.52%	279.03
SIBL	15	13.6	(1.4)	-9.33%	91.99
OIMEX	22.5	20.6	(1.9)	-8.44%	35.88
PRIMEBANK	26.1	24	(2.1)	-8.05%	1168.34

RECENT CORPORATE DI					
Company	YR End	Dividend/Right		Record Date	
Exim Bank	31.12.2020	7.50% C & 2.50% B		06.06.2021	
First Security IB	31.12.2020	5% C & 5% B		06.06.2021	
Standard	31.12.2020	2.5% C & 2.5% B		06.06.2021	
Islamic Ins.	31.12.2020	10%	В	07.06.2021	
Janata Ins.	31.12.2020	6% C &	5% B	07.06.2021	
Al-Arafah IB	31.12.2020	15%	С	10.06.2021	
Rupali Ins.	31.12.2020	10%	С	10.06.2021	
Standard Ins.	31.12.2020	12.509	% C	13.06.2021	

MARKET COMMENTARY

Capital Market Closed in positively this week. DSE Broad Index, DSEX gain 67.61 points to close at 6,053 while DSE30 gain 13.85 points to close at 2,204 and DSES gain 8.16 points to close at 1,293 Weekly market turnover has moved UP this week by 33.51% compared to previous week. BEXIMCO topped the turnover chart with turnover worth BDT 5,405.50 mn, followed by PIONEERINS (BDT 2,679.53 mn), and IFADAUTOS (BDT 2,343.68 mn). Based on price change, top price gainers are GLOBALINS (39.58%), DUTCHBANGL (37.46%) and KTL (29.71%) whereas the top price lossers were FIRSTFIN (15.58%), UNIONCAP (14.63%) and DHAKABANK (13.77%). contributed 3.95% to the the total weekly turnover; where stocks like PROVATIINS (BDT 654.976 mn), IDLC (BDT 483.002 mn), NRBCBANK (BDT 275.305 mn), GENEXIL (BDT 266.592 mn) and PIONEERINS (BDT 238.745 mn) dominated the block trade board.

DISCLAIMER

This report (Weekly Capital Market Update) has no regard to the specific investment objectives, financial situation or particular needs of any specific recipient. The report is published solely for informational purposes and is not to be construed as a solicitation or an offer to buy or sell any security. The report is based on information obtained from sources believed to be reliable but is neither guaranteed as being accurate, nor is it a complete statement or summary of the securities, markets or developments referred to in the report. The report should not be regarded by recipients as a substitute for the exercise of their own judgment. Any opinions expressed herein are subject to change without notice. Neither Dhaka Bank Securities Limited nor any of its employees accept no liability whatsoever for any loss or damage of any kind arising out of the use all or any part of this report.